



FRIANYL® A3 W GF30 V0E BK 9005

FRIANYL®

Designed for Electrical applications requiring self-extinguishing properties combined with good mechanical performances, this grade meets the most stringent safety requirements for insulating materials. Ideal for thicker walled parts.

Product information

Resin Identification Part Marking Code	(PA66+PA6)-GF30FR(40) >(PA66+PA6)-GF30FR(40)<		ISO 1043 ISO 11469
Continuous Service Temperature	,) °C	IEC 60216-1
Rheological properties			
Moulding shrinkage range, parallel	0.3 - 0.6 %		ISO 294-4, 2577
Moulding shrinkage range, normal	0.6 - 0.9 %		ISO 294-4, 2577
Typical mechanical properties	dry/cond.		
Tensile modulus	10500/6500	MPa	ISO 527-1/-2
Tensile stress at break, 5mm/min	150/100	MPa	ISO 527-1/-2
Tensile strain at break, 5mm/min	2.5/5	%	ISO 527-1/-2
Charpy impact strength, 23°C	60/60	kJ/m² kJ/m²	ISO 179/1eU
Charpy impact strength, -30°C Charpy notched impact strength, 23°C	55/55 9/15	kJ/m²	ISO 179/1eU ISO 179/1eA
Charpy notched impact strength, -30 °C	7.5/7.5	kJ/m²	ISO 179/1eA
Poisson's ratio	0.34/0.35 ^[C]		100 173/10/1
[C]: Calculated			
Thermal properties	dry/cond.		
Melting temperature, 10 °C/min	260/*	°C	ISO 11357-1/-3
Flammability	dry/cond.		
Burning Behav. at 1.5mm nom. thickn.	V-0/*	class	IEC 60695-11-10
Thickness tested	1.5/*	mm	IEC 60695-11-10
UL recognition	yes/*		UL 94
Burning Behav. at thickness h	V-0/*	class	IEC 60695-11-10
Thickness tested	3/*	mm	IEC 60695-11-10
UL recognition Glow Wire Flammability Index, 0.75mm	yes/* 960/-	°C	UL 94 IEC 60695-2-12
Glow Wire Flammability Index, 0.75mm	960/-	°C	IEC 60695-2-12
alow wife i laminability index, c.omin	3007	O .	120 00000 2 12
Electrical properties	dry/cond.		
Volume resistivity	1E14/-	Ohm.m	IEC 62631-3-1
Surface resistivity	*/1E13	Ohm	IEC 62631-3-2
Electric strength	45/-	kV/mm	IEC 60243-1
Electric strength, Direct Current	18.7	kV/mm	IEC 60243-2
Comparative tracking index, 100 drops	600		IEC 60112

Printed: 2025-05-29 Page: 1 of 6

Revised: 2025-02-14 Source: Celanese Materials Database





FRIANYL® A3 W GF30 V0E BK 9005

FRIANYL®

Physical/Other properties

dry/cond.

Humidity absorption, 2mm 1.4/* % Sim. to ISO 62 Water absorption, 2mm 4.9/* % Sim. to ISO 62 Density 1410/- kg/m 3 ISO 1183

Characteristics

Processing Injection Moulding

Delivery form Granules

Additives Flame retardant, Non-halogenated/Red phosphorous free flame retardant, Low

halide content

Special characteristics Flame retardant, Heat stabilised or stable to heat, Thermal shock resistant

Printed: 2025-05-29 Page: 2 of 6

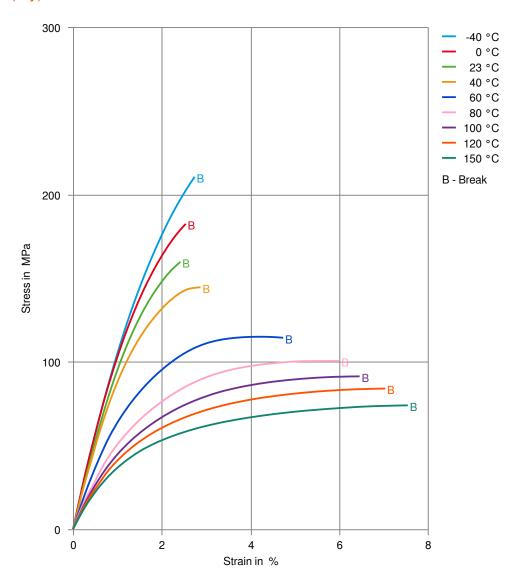
Revised: 2025-02-14 Source: Celanese Materials Database





FRIANYL® A3 W GF30 V0E BK 9005 FRIANYL®

Stress-strain (dry)



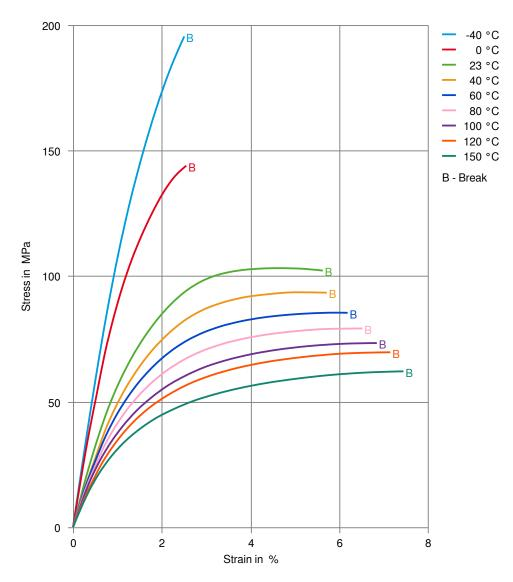
Printed: 2025-05-29 Page: 3 of 6





FRIANYL® A3 W GF30 V0E BK 9005 FRIANYL®

Stress-strain (cond.)



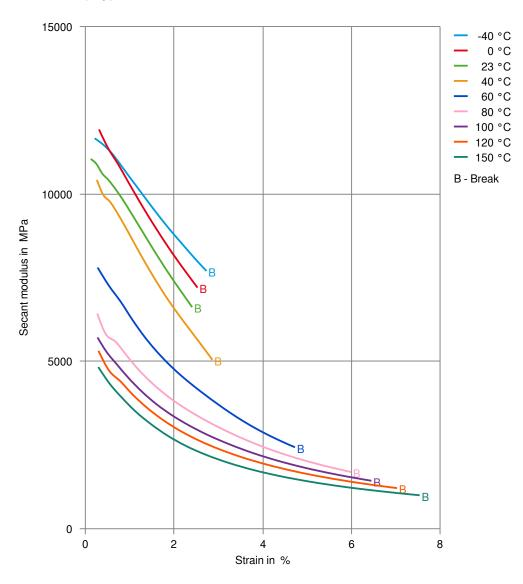
Printed: 2025-05-29 Page: 4 of 6





FRIANYL® A3 W GF30 V0E BK 9005 FRIANYL®

Secant modulus-strain (dry)



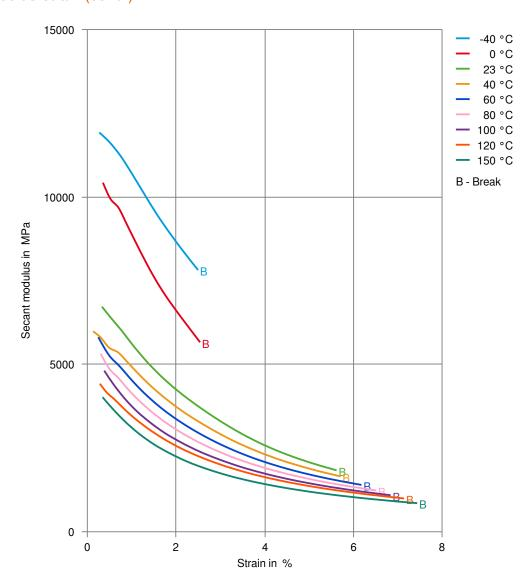
Printed: 2025-05-29 Page: 5 of 6





FRIANYL® A3 W GF30 V0E BK 9005

Secant modulus-strain (cond.)



Printed: 2025-05-29 Page: 6 of 6

Revised: 2025-02-14 Source: Celanese Materials Database

NOTICE TO USERS: Values shown are based on testing of laboratory test specimens and represent data that fall within the standard range of properties for natural material. These values alone do not represent a sufficient basis for any part design and are not intended for use in establishing maximum, minimum, or ranges of values for specification purposes. Colourants or other additives may cause significant variations in data values. Properties of moulded parts can be influenced by a wide variety of factors including, but not limited to, material selection, additives, part design conditions and environmental exposure. Other than those products expressly identified as medical grade (including by MT® product designation or otherwise), Celanese's products are not intended for use in medical or dental implants. Regardless of any such product designation, any determination of the suitability of a particular material and part design for any use contemplated by the users and the manner of such use is the sole responsibility of the users, who must assure themselves that the material as subsequently processed meets the needs of their particular product or use. To the best of our knowledge, the information contained in this publication is accurate; however, we do not assume any liability whatsoever for the accuracy and completeness of such information. The information contained in this publication should not be construed as a promise or guarantee of specific properties of our products. It is the sole responsibility of the users to investigate whether any existing patents are infringed by the use of the materials mentioned in this publication. Moreover, there is a need to reduce human exposure to many materials to the lowest practical limits in view of possible adverse effects. To the extent that any hazards may have been mentioned in this publication, we neither suggest nor guarantee that such hazards are the only ones that exist. We recommend that persons intending to rely on any recommendation or to use any equipment, pr

© 2025 Celanese or its affiliates. All rights reserved. Celanese®, registered C-ball design and all other trademarks identified herein with ®, TM, SM, unless otherwise noted, are trademarks of Celanese or its affiliates. Fortron is a registered trademark of Fortron Industries LLC.